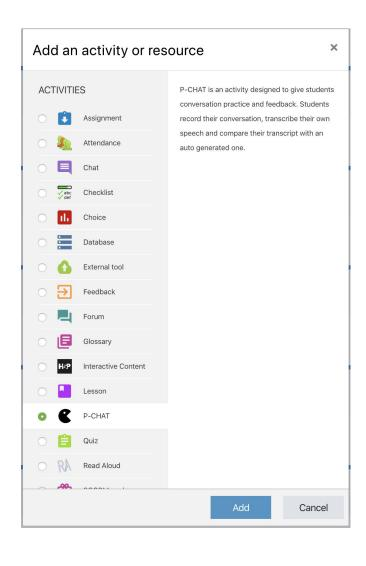
P-CHAT

Practice and analyze beginner-level English conversations with a new activity plugin

Justin Hunt & Branden Kirchmeyer JALT 2021



What is the P-CHAT?



Basic Description

P-CHAT is an activity based on the **group oral test** designed to give students conversation practice and feedback. In the activity students:

- record a conversation
- 2. transcribe their own speech
- compare their transcript with an automatically generated one
- 4. answer reflective prompts

Actual Photo of P-CHAT Session



PCHAT: Try it on the demo site

https://demo.poodll.com/course/view.php?id=29

P-CHAT Demo Course

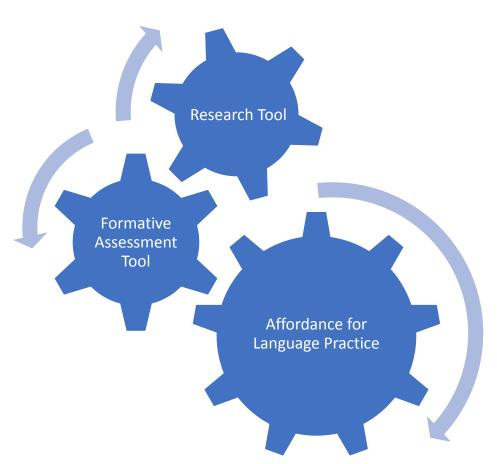
Home / Courses / P-Chat

The P-CHAT (Practice Conversations as Holistic Assessment Tools) plugin is a for

- An opportunity to practice conversational English
- Immediate feedback based on hard data of their contribution
- A timely opportunity to reflect on their performance with a view towards future if



What is the P-CHAT, really?



Main Functions

- 1. Affordance for Language Practice
- 2. Formative Assessment Tool
- 3. Research Tool

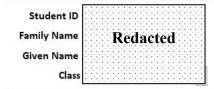
Where is the P-CHAT being developed?

- Sojo University, Kumamoto, Japan
- First-year (mostly) science & technology students
- Enrolled in "English Communication"
- Main assessments: group oral tests (pretest, midterm, final)
 - three people
 - ten minutes
 - speak and record, then transcribe and evaluate
 - called CHATs: Conversations as a Holistic Assessment Tool
- Entire course is structured to facilitate progress between these CHATs

Pilot CHATs

CHAT Comparison Report

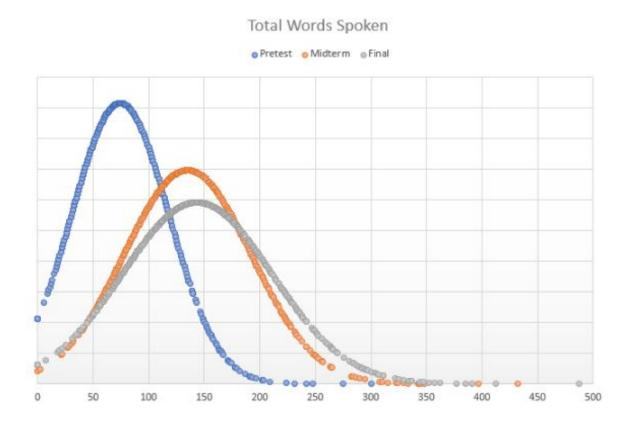
スピーキングテストの比較レポート



説明

- 「Total Words」とは、あなたが話した単語の数のことです。
- ②「Total Turns」とは、あなたが話した回数のことです。
- 3 「Average Turn Length」とは、あなたの番にあなたが発した言葉の平均数です。
- 4 「Longest Turn Length」とは、一番長かった発言した時の単語数です。

	Pretest 予備テスト	Midterm 中間テスト	Final Exam 期末テスト
1 Total Words	112	397	487
2 Total Turns	16	54	42
3 Average Turn Length	7.0	7.4	11.6
4 Longest Turn Length		23	44



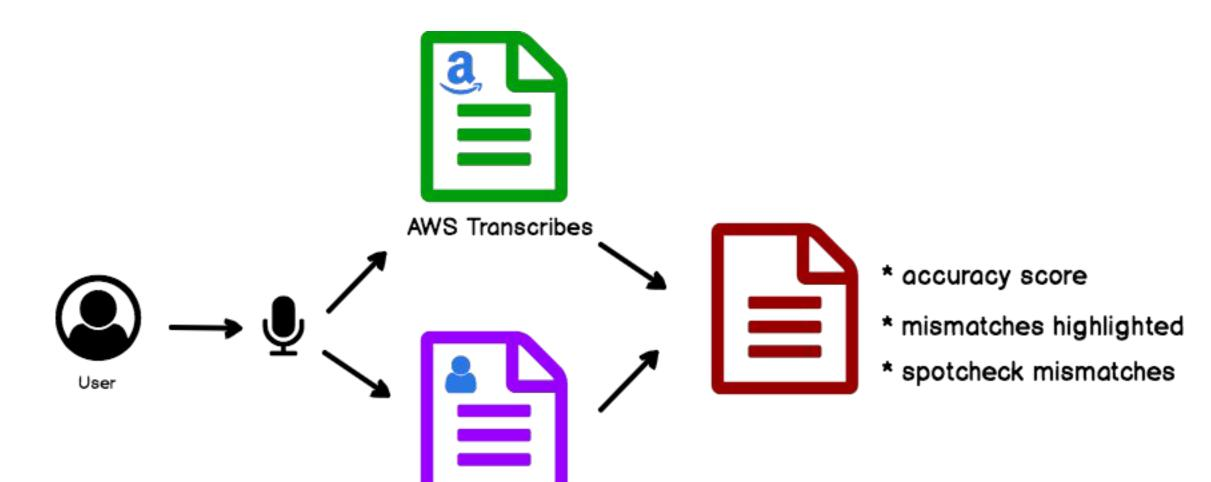
Why P-CHAT? (Benefits for students)

- The provision of **immediate and objective feedback** on spoken English may be beneficial to *student awareness of their actual L2 production* as well as their *ability to notice inconsistencies between their own input and conventional English*.
- This plugin provides the means for students to routinely engage in English conversations that can serve as both **speaking practice** and **formative assessment** (how can you improve next time?).
- Visualizing progress over time may have a positive impact on students' ability to perceive relationships between learning behaviors and competencies, and desire to continue or increase engagement

Why P-CHAT? (Benefits for teachers)

- Save time assessing students with an optional rubric-based 3-way streamlined grading workflow.
- Review meaningful data that can contribute to a holistic assessment of students and a more robust course evaluation
- Trust transcripts that are verifiable with accuracy score and actual audio.

PCHAT: Process



User Transcribes

What technology is used?

Moodle

is used as the application platform

AWS Transcribe

is used to recognize student speech

Amazon S3

is used to store audio

Cloud Poodll

is used to record audio(HTML5)

Does it work on mobile devices?



technically YES

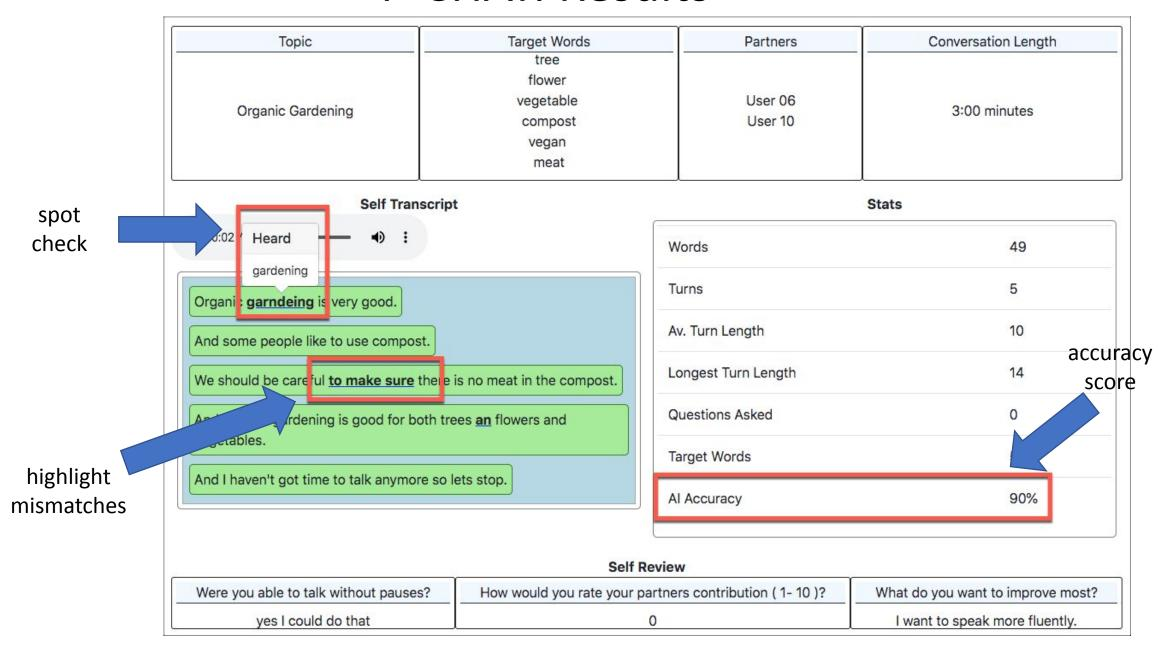
it works fine

practically

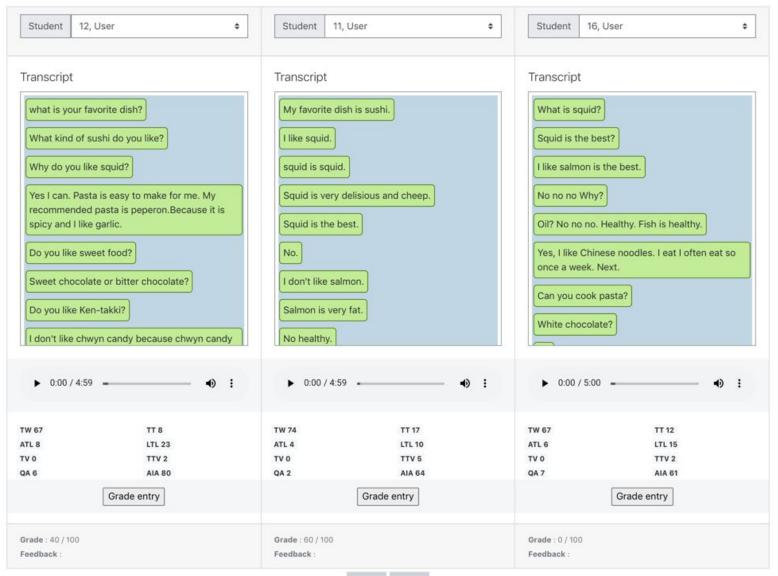
NO

because you need to listen and type.So at least a tablet device is required

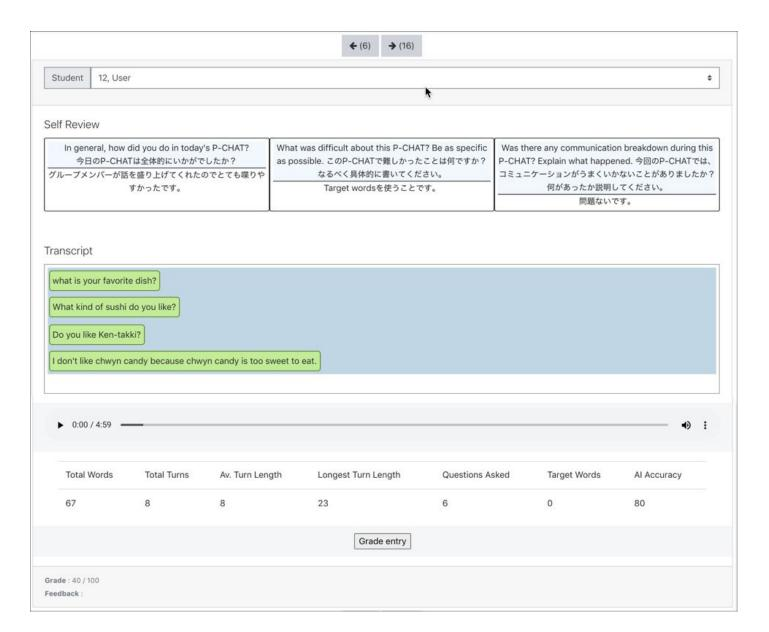
P-CHAT: Results



Attempts View: Group



Attempts View: Individual

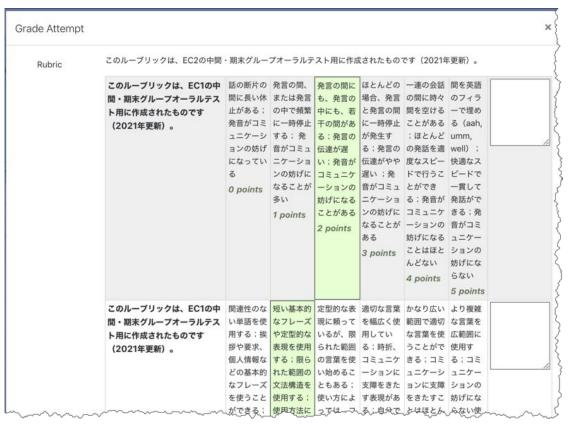


Grading:

Direct



Rubric



PCHAT: Try it on the demo site

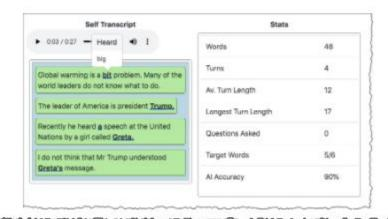
https://demo.poodll.com/course/view.php?id=29

P-CHAT Demo Course

Home / Courses / P-Chat

The P-CHAT (Practice Conversations as Holistic Assessment Tools) plugin is a for

- An opportunity to practice conversational English
- Immediate feedback based on hard data of their contribution
- A timely opportunity to reflect on their performance with a view towards future if



PCHAT: How do I get it? (It's free)

STEPS			
1. Register at Poodll.com	Go: https://poodll.com/get-pchat		
2. Get API user and secret	Go: https://member.poodll.com Register Moodle URL Copy your Poodll API user and secret		
2. Download plugin	From: https://github.com/justinhunt/moodle-mod_pchat		
3. Install plugin	On your own Moodle site		
4. Enter Poodll API user and secret	Poodll API User assignsubmission_cloudpoodll apluser The Poodll account username that authorises F Poodll API Secret assignsubmission_cloudpoodll apisecret Refresh license information		

PCHAT Research: How you can contribute

- Use PCHATs with your students on a dedicated site
- Customized P-CHAT activities for your teaching context
- Collect quantitative and qualitative data to investigate...
 - conversational output and change over time
 - What can they say? Where can they focus efforts to improve?
 - student and teacher perceptions of P-CHATs as formative assessment
 - How useful is it? How does it affect perceptions of active learning?

CONTACT: brandenk@m.sojo-u.ac.jp